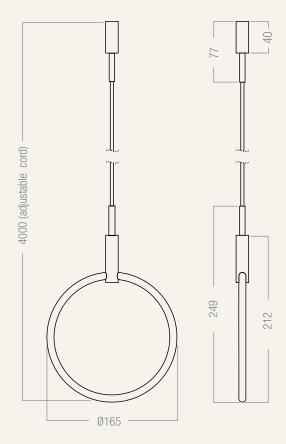


# **CARRY RING 160**

DESIGNED BY HENRIK TENGLER

PRODUCT DETAILS, TECHNICAL DETAILS AND FITTING INSTRUCTIONS



# MATERIAL: STAINLESS STEEL / POLYESTER CORD AVAILABLE IN THE NINE FROST FINISHES:



CA160 BRUSHED STAINLESS



CA160-BOC BRUSHED COPPER

CA160-C POLISHED COPPER CA160-BMG BRUSHED GOLD

CA160-GO

CA160-BCB



CA160-B MATT BLACK



MATT WHITE

STAINLESS

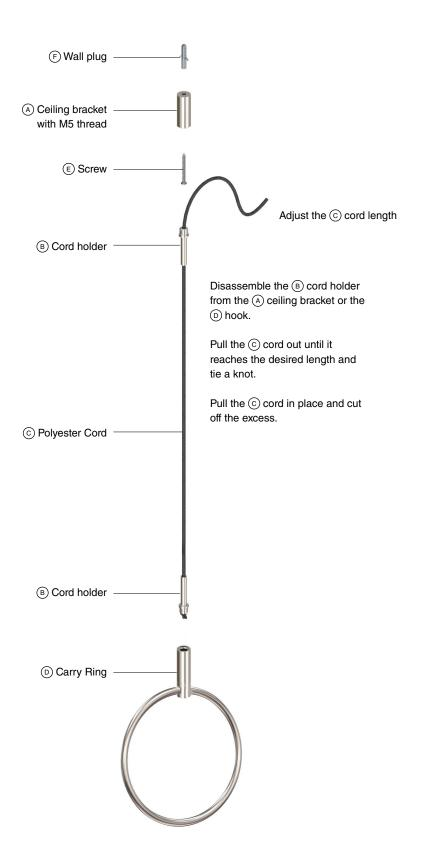


BRUSHED BLACK

# ADJUST THE CORD

## IN THE BOX:

- A Ceiling bracket
- B Cord holder
- © Polyester cord (4 m)
- D Carry Ring
- (E) Screw (Ø5 x 50 mm)
- (F) Wall plug (Ø8 x 40 mm)

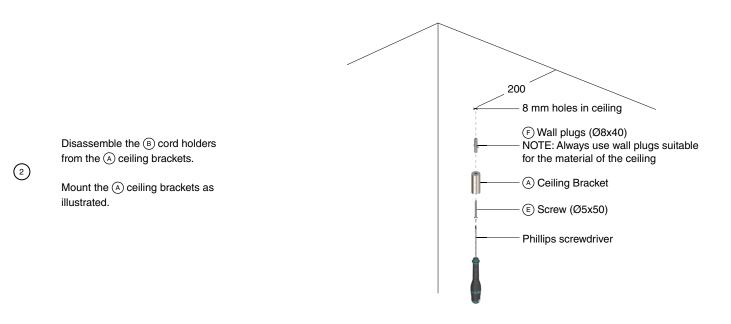


## DRILL HOLE IN CEILING

(1)

200 8 mm hole Drill a 8 mm hole in the ceiling. NOTE: The following measurements is only for inspiration you can create your own desired look. Drill with Ø8 mm drill bit

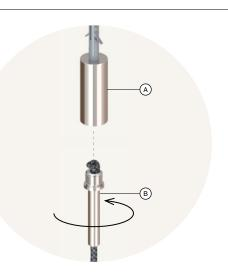
# MOUNTING OF CEILING BRACKET



# MOUNTING OF HOOK

3	io mount in
	counter cloc
	secure.

To mount the Carry Ring, rotate the (B) cord holder ckwise into the (A) ceiling bracket until it is



### CLEANING AND MAINTENANCE

Surfaces should be cleaned with a microfiber cloth, glass cleaner or other non abrasive and gentle agents.

#### ATTENTION:

Never use solvents or aggressive household cleaners like bleach, acids (e.g. descalers) or ammonia-based bathroom cleaner to clean the product. Steel wool and hard brushes can permanently damage the surface of the steel.

#### EXCLUSION OF LIABILITY

FROST accepts no liability whatsoever for damage to persons or property that occurs or has occurred as a result of improper installation or maintenance, particularly if the safety instructions and other points to note listed are not or have not been observed in full.

# WARNING AND HAZARD NOTICES

Improper mounting or use can lead to accidents and serious injuries.

#### www.frostdenmark.com

Bavne Alle 32, 8370 Hadsten, Denmark E-mail: info@frost.dk • Phone: (+45) 87 61 00 32

We are also to be found as frostdenmark on Facebook, Instagram, Pinterest and LinkedIn

